







# Kitchen

#### CONDENSATE REMOVAL PUMP

Designed to take the heat! Extra quick & easy to fit, the Kitchen all-in-one boiler pump is designed to be fitted beneath domestic gas boilers and furnaces.



EΝ

12L/h max. flow

10m max. rec. head (flow rate 4L/h)

21dB(A)

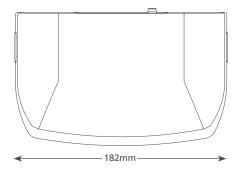
### KEY FEATURES

- Compact & discreet
- Mounts under boiler
- Quiet operation
- Clear removable reservoir



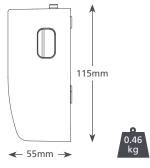
- Up to 45kW / 153,000Btu/h with condensate PH value >2.7
- Perfect for... Domestic gas fired condensing boilers & furnaces

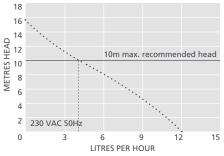




## KITCHEN BOILER @ 230 VAC 50Hz Max. flow 12L/h @ 0m head

Max. rec. head	10m		
Tank capacity	0.24L		
dB(A) @ 1m	21		
Power supply	230 VAC, 0.1A, 50/60Hz		
Rated	Non continuous		
Class	ll appliance 🔲		
Max. unit output	45kW / 153,000Btu/h		
Max. water temp	60°C / 140°F		
Inlet/outlet	20mm in, 6mm out		
IP Protection	IP21		
Safety switch	3.0A Normally closed		
Thermal protection	1		
Fully potted	1		
Self priming	$\checkmark$		
and the second sec			





KITCHEN BOILER OPTIONS		
Kitchen boiler pump (UK)	FP2948	
Kitchen boiler pump (EU)	FP2943	

	SUGGESTED XTRA ACCESSORIES		
	Description	Part No.	
d	Tube To Soil Stack Adaptor	FP2038	
	1 Amp Fuse	FP2620	

Vinyl Tube Braided 1/4" (6mm) Acid Neutraliser FP1021

For more installation accessories take a look at our Aspen Xtra range

#### IN THE BOX

Kitchen boiler pump (inc. 1m power cable) • 6m discharge tube (6mm ID) • Inlet adaptor for 22 & 28mm pipe • Pipe adaptor • Fixing kit • Install manual

Download manual at aspenpumps.com

Information correct at time of going to press

9